



### EXU and EXH Technical Data Low Lift Pallet Trucks

EXU 16/Li-lon

EXU 18/Li-lon

EXU 20/Li-lon

EXU 22

EXH 25/Li-lon

EXH 30/Li-lon

EXU-H 18/Li-lon

EXU-H 20/Li-lon







1	1.1	Manufacturer			STILL	STILL	STILL	STILL	STILL	STILL	STILL	STILL
		Manufacturer's model designation			EXU 16/Li-lon	EXU 18/Li-lon	EXU 20/Li-lon	EXU 22	EXH 25/Li-lon	EXH 30/Li-lon	EXU-H 18/Li-lon	EXU-H 20/Li-lon
		Drive			Electric	Electric	Electric	Electric	Electric	Electric	Electric	Electric
S	1.4	Operation			Pedestrian truck	Pedestrian truck	Pedestrian truck	Pedestrian truck	Pedestrian truck	Pedestrian truck	Pedestrian truck	Pedestrian truck
		Capacity/load	Q	kg	1600	1800	2000	2200	2500	3000	800/1800	800/2000
ш.	1.6	Load centre distance	С	mm	600	600	600	600	600	600	600	600
1	1.8	Load distance	Х	mm	963/883 <sup>1</sup>	963/883 <sup>1</sup>	963/883 <sup>1</sup>	963/883 <sup>1</sup>	975/895 <sup>1</sup>	975/895 <sup>1</sup>	950/890 <sup>1</sup>	950/890 <sup>1</sup>
1	1.9	Wheel base	У	mm	1304/1228 <sup>1</sup>	1304/12281	1381/1301 <sup>1</sup>	1449/1370¹	1453/1373 <sup>1</sup>	1453/1373 <sup>1</sup>	1404/1338 <sup>1</sup>	1404/13381
<u>s</u> 2	2.1	Service weight incl. battery		kg	430/3572	430/3572	495/385 <sup>3</sup>	606	819	819	558	603
- Les		Axle weight, laden drive end/load	nd	kg	680/1350	746/1542	789/1699	908/1833	1428/1927	1572/2246	822/1539	937/1664
× 2	2.3	Axle weight, unladen drive end/load	end	kg	384/104	384/104	384/104	384/104	662/157	662/157	411/145	458/145
3	3.1	Tyres			Polyurethane	Polyurethane	Polyurethane	Polyurethane	Polyurethane	Polyurethane	Polyurethane	Polyurethane
<u></u> 3	3.2	Tyre size drive	end	mm	Ø 230 x 75	Ø 230 x 75	Ø 230 x 75	Ø 230 x 75	Ø 230 x 90	Ø 230 x 90	Ø 230 x 75	Ø 230 x 75
chass	3.3	Tyre size load	end	mm	Ø 85 x 105	Ø 85 x 100	Ø 85 x 100	Ø 85 x 100	Ø 85 x 85 (85 x 60) <sup>4</sup>	Ø 85 x 85 (85 x 60) <sup>4</sup>	Ø 85 x 90 (Ø 85 x 65) <sup>4</sup>	Ø 85 x 90 (Ø 85 x 65) <sup>4</sup>
res,	3.4	Support roller size		mm	Ø 125 x 40	Ø 125 x 40	Ø 125 x 40	Ø 125 x 40	Ø 2x 125 x 60	Ø 2x 125 x 60	2x Ø 125 x 40	2x Ø 125 x 40
<u>&gt;</u> 3	3.5	Number of wheels (x = driven) drive end/load	nd		1x + 2/2	1x + 2/4	1x + 2/4	1x + 2/4	1x + 2/2 (1x + 2/4)	1x + 2/2 (1x + 2/4)	1x + 2/4 <sup>4</sup>	1x + 2/4 <sup>4</sup>
3	3.6	Tread width drive end/load	end b <sub>10</sub> /b <sub>11</sub>	mm	482/395	482/395	482/395	482/395	502/380	502/380	482/380 (340)	482/380 (340)
4	1.4	Lift	h <sub>3</sub>	mm	130	130	130	130	125	125	550	550
4	1.9	Drawbar height in driving position min./m	ax. h <sub>14</sub>	mm	740/1250	740/1250	740/1250	740/1250	740/1230	740/1230	720/1240	720/1240
4	4.15	Fork height lowered	h <sub>13</sub>	mm	85	85	85	85	86	86	85	85
<b>co</b> 4	1.19	Total length	I <sub>1</sub>	mm	1660	1660	1730	1820	1930	1930	1807	1882
io 4	1.20	Length including fork backs	12	mm	510	510	580	670	705 <sup>5</sup>	705 <sup>5</sup>	617	692
Sueu 4	1.21	Total width	$b_1/b_2$	mm	720	720	720	720	720	720	720	720
ig 4	1.22	Fork dimensions DIN ISO 23	31 s/e/l	mm	55/165/1150	55/165/1150	55/165/1150	55/165/1150	55/165/1150	55/165/1150	50/180/1190	50/180/1190
asic 4	1.25	Overall fork width	b <sub>5</sub>	mm	520/560/680	520/560/680	520/560/680	520/560/680	520/560/680	520/560/680	560 (520)	560 (520)
Δ 4	1.32	Ground clearance, centre of wheel base	$m_2$		36/166	36/166	36/166	36/166	30	30	20/145	20/145
4	1.34.1	Working aisle width with 1000 x 1200 pallet crossways	Ast	mm	1947¹/1962	1947¹/1962	1997¹/2017	2060 <sup>1</sup> /2055	2590/2503 <sup>1, 5</sup>	2590/2503 <sup>1, 5</sup>	2045	2120
		Working aisle width with 800 x 1200 pallet lengthways	$A_{st}$	mm	19971/2012	19971/2012	20471/2067	21101/2105	2424/2399 1, 5	2424/2399 1, 5	2095	2170
4	1.35	Turning radius	Wa	mm	1560/14951	1560/14951	1610/1550 <sup>1</sup>	1670/1585¹	1765/1695 <sup>1, 5</sup>	1765/1695 <sup>1, 5</sup>	1645/15851	1720/1660¹
(0	5.1	Driving speed laden/unla		km/h	6/6	6/6	6/6	6/6	6/6	6/6	6/6	6/6
dat	5.2	Lifting speed laden/unlar		m/s	0.040/0.060	0.040/0.060	0.040/0.060	0.034/0.043	0.028/0.036	0.026/0.036	0.115/0.184	0.115/0.184
=	5.3	Lowering speed laden/unla			0.071/0.065	0.071/0.065	0.071/0.065	0.070/0.063	0.066/0.072	0.065/0.072	0.326/0.130	0.326/0.130
=		Max. gradeability kB 5 laden/unla			14/24	13/24	11/24	10/24	12/20	10/20	12/24	10/24
9	5.9	Acceleration speed (to 10 m) laden/unla	len	S	7.58/6.50	7.65/6.50	8.04/6.50	8.04/6.50	7.4/6.56	7.7/6.56	8.45/7.10	8.45/7.10
<u> </u>	5.10	Service brake			Electromagnetic	Electromagnetic	Electromagnetic	Electromagnetic	Electromagnetic	Electromagnetic	Electromagnetic	Electromagnetic
	5.1	Drive motor, rating S2 60 min.			1.2	1.2	1.2	1.2	1.5	1.5	1.2	1.2
<b>e</b> 6	5.2	Lift motor, rating at S3 15%		kW	1.0	1.0	1.2	1.4	1.5	1.5	1.2	1.2
engi	5.3	Battery according to DIN 43531/35/36 A, B, C, no			British Standard	British Standard	2PzS	3PzS	2PzS	2PzS	British Standard	2PzS
ectric	5.4	Battery voltage/rated capacity K <sub>5</sub>		V/Ah	24/150 Li-lon: 24/82	24/150 Li-lon: 24/82	24/250 Li-lon: 24/205	24/375	24/250 Li-lon: 24/205	24/250 Li-lon: 24/205	24/150	24/250 Li-lon: 24/82
	5.5	Battery weight ±5% (depending on manufacturer)			141/56 <sup>2</sup>	141/56 <sup>2</sup>	213	301	290	290	144	191/56 <sup>2,3</sup>
6	5.6	Energy consumption according to VDI cycle		kWh/h		0.38	0.38	0.38	0.48	0.57	0.38	0.38
. SC .		Transmission control			AC control	AC control	AC control	AC control	AC control	AC control	AC control	AC control
<b>\(\vec{\vec{\vec{\vec{\vec{\vec{\vec{</b>	3.4	Noise level (at operator's ear)		dB(A)	68.7	68.7	68.7	68.7	60	60	62.0	62.0

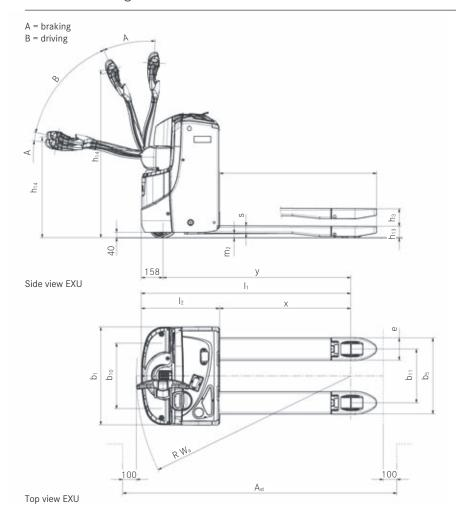
### Optional operating platform (pedestrian/static)

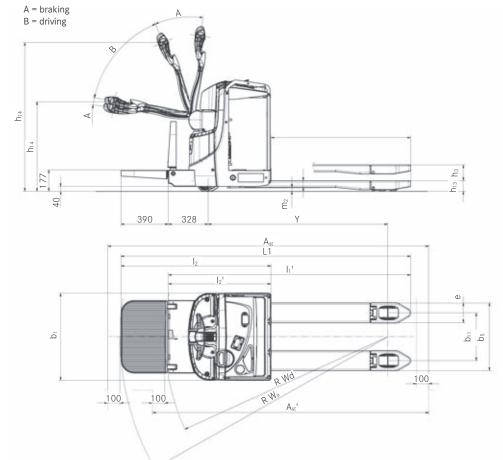
1.2	Manufacturer's model designation				EXU 20 S	EXU 22 S
1.4	Operation				Standing truck	Standing truck
2.1	Service weight incl. battery			kg	610	659
2.2	Axle weight, laden	drive end/load end		kg	896/1689	934/1851
2.3	Axle weight, unladen	drive end/load end		kg	384/104	384/104
4.9	Drawbar height in driving position	min./max.	$h_{14}$	mm	740/1250	740/1250
4.19	Total length	pedestrian/static	-I <sub>1</sub>	mm	1890/2270¹	1980/2360¹
4.20	Length including fork backs	pedestrian/static	$I_2$	mm	740/11401	830/1210 <sup>1</sup>
4.34.1	Working aisle width with 1000 x 1200 pallet crossways	pedestrian/static	$A_{st}$	mm	1987 <sup>1</sup> /2162	2078 1/2253
4.34.2	Working aisle width with 800 x 1200 pallet lengthways	pedestrian/static	$A_{st}$	mm	2037 1/2212	2128 1/2303
4.35	Turning radius/initial lift lowered	pedestrian/static	Wa	mm	1600 <sup>1</sup> /1775	1690 ¹/1865
	Turning radius/initial lift raised	pedestrian/static	Wa	mm	1520/1695 <sup>1</sup>	1610/1785 <sup>1</sup>
5.1	Driving speed	laden/unladen		km/h	6/6	6/6

<sup>&</sup>lt;sup>1</sup> Initial lift raised

<sup>&</sup>lt;sup>1</sup> Initial lift raised <sup>2</sup> Li-lon; +15 kg for 164 Ah Li-lon battery <sup>3</sup> Li-lon; +41 kg for 410 Ah Li-lon battery <sup>4</sup> Tandem load rollers <sup>5</sup> +75 mm with 3PzS; +150 mm with 4PzS

### EXU Low Lift Pallet Truck Technical Drawings

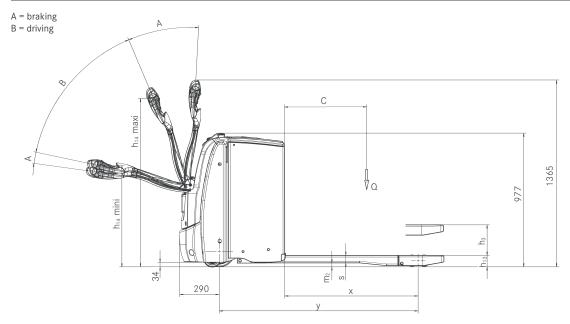




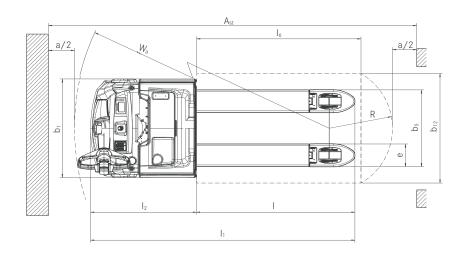
Side view EXU with optional operating platform

Top view EXU with optional operating platform

# EXH Low Lift Pallet Truck Technical Drawings



Side view EXH



Top view EXH

## EXU Low Lift Pallet Truck Detailed Photos




Robust chassis and hydraulic support wheels for powerful movement on ramps



Optimum view of the fork tips for fast threading into the pallet



Maximum availability due to lateral battery change



Quick charging of the batteries as well as interim charging due to Li-lon technology



Almost soundless on the road thanks to the noise-reducing design with insulated interior and special load rollers  $\,$ 



Access control also available via PIN code

## EXU/EXH Low Lift Pallet Trucks Detailed Photos



Fatigue-free operation thanks to additional lift from EXU-H



The autolift function provides perfect ergonomics by automatically lifting or lowering of the forks  $\,$ 



Top performance thanks to a load capacity of up to 3,000 kg



Maximum manoeuvrability due to the electrical steering unit



Always available with Li-Ion technology and battery capacities of up to  $500~\mathrm{Ah}$ 



 $\label{thm:maximum} \mbox{Maximum safety when loading and unloading lorries thanks to safety and working lights}$ 





Always safe on the move due to OPTISPEED: speed adapts to the tiller angle

Maximum performance due to powerful, reliable and low maintenance rotary current drive

Always available due to lateral battery change and Li-lon technology



### **EXU**

Are you looking for a powerful low lift pallet truck for transporting loads of up to 2,200 kg across short distances? A warehouse assistant which can be manoeuvred precisely and safely even in confined spaces? Then you should take a look at the EXU! Thanks to its compact size, it is optimally suited for locations with limited space – from narrow warehouse gangways to loading and unloading lorries and working in supermarket aisles. Intelligent: the unique OPTISPEED tiller automatically adapts the speed of the forklift truck to the tiller angle, thus ensuring that goods are transported safely and quickly. Plus, with the 'ECO' and 'BOOST' driving programmes, you can choose between

maximum output and optimum efficiency at the press of a button. Do you not only want to transport goods but also to pick them in a particularly health-friendly way? The EXU-H model is equipped with a variably adjustable working height of up to 760 mm which guarantees an ergonomically optimum body position for all operators. The auto-lift function option provides even more comfort – a sensor detects the upper edge of the loaded goods and automatically adapts the working height. If another layer of goods is added or removed, the loading forks move up or down a fraction by themselves.

Highest turnover efficiency due to a lifting capacity of up to 3,000 kg

Best manoeuvrability and ergonomics due to electric steering and OPTISPEED tiller

Always available due to Li-Ion technology and battery capacities of up to 500 Ah



### EXH

Never has the transportation of loads of up to 3,000 kg been this easy and ergonomic at the same time as with the EXH. Loads can be easily and precisely transported to their destination thanks to the electrical steering unit. The EXH is ideally suited for the horizontal transport of heavy loads or the loading and unloading of lorries. With the specially suspended support wheels, the EXH can move over ramps and uneven grounds without any problems. The BOOST driving programme ensures maximum turnover efficiency. Want to save energy with the press of a button? No problem. The EXH is equipped with an ECO driving

programme as well as the Blue-Q mode for maximum performance paired with simultaneous energy efficiency. With the colour display you have all the important information in sight at all times: battery status, operating hours and the time. The EXH is ready for use around the clock as the Li-lon technology allows for quick charging as well as interim charging. Furthermore, the maximum battery capacity of up to 500 Ah and the lateral battery change guarantee maximum availability of the EXH, even in multi-shift operation.

### EXU/EXH Low Lift Pallet Trucks Extensive Equipment

#### Power

- Top performance thanks to a lifting capacity of up to 3,000 kg
- High handling capacity: powerful, reliable and low-maintenance electrical drive and steering motor
- Battery capacity of up to 500 Ah and lateral battery change available as well as Li-lon battery, which concentrates a large amount of energy and allows for easy interim charging
- The right driving programme for all situations: select maximum handling performance or maximum efficiency: ECO, BOOST or Blue-Q.
- Comfortable on the ramp: the support wheels guarantee optimum traction and enable powerful movement on ramps

#### Precision

- Fatigue-free operation: precise and intuitive electrical steering unit of the FXH
- Best views for precise operation: clear view of the tips of the forks and centrally mounted tiller
- Both left- and right-handed users can intuitively operate all driving,
   lifting and lowering functions
- Reliable, even in narrow spaces: compact dimensions and high manoeuvrability
- Precise operation even in the most confined spaces with the creep speed function option
- All important information at a glance with the EXH colour display

### Ergonomics

- Ergonomic and intuitive operation: driving, lifting and steering processes can be simultaneously controlled by left- or right-handed operators using just one hand
- Battery changing made easy: lateral battery change option for high availability at highest safety
- Work made easier: easy to operate, ergonomically shaped STILL tiller head

### Compactness

- High pallet reloading rate: compact size allows for quick and safe operation
- Additional storage space for goods: copes with narrow aisles thanks to its compact dimensions and high manoeuvrability
- The optional built-in charger enables flexible and decentralised charging of the truck

#### Safety

- The deep-drawn truck frame protects the feet of operators and others in public areas
- Safety as standard: OPTISPEED tiller adapts speed automatically depending on distance between the operator and the truck
- Safe around corners: curve speed control of the EXH automatically adapts speed to the steering angle when cornering
- Safety in confined spaces: curved tiller shape protects the driver from getting trapped in front
- Accidental roll-back eliminated: automatic stop function also on ramps

### **Environmental Responsibility**

- Low operating costs: low energy consumption and long maintenance intervals
- Blue-Q efficiency mode allows energy savings of up to 7 percent at the press of a button, with no loss of performance
- Applied environmental awareness: 95 per cent of the parts are recyclable
- Very low noise emission due to extremely quiet drive and lifting motor
- ECO driving programme: maximum energy efficiency at the touch of a button

# EXU/EXH Low Lift Pallet Trucks Equipment Variants



Minimised noise various: PIEK certified			EXU 16	EXU 18	EXU 20	EXU 22	EXH 25	EXH 30	EXU-H 18	EXU-H 20
Two driving programs   DO and BOOST   Developing programme   Devel		Minimised noise version: PIEK certified			_	_	_	_	-	
Black C driving programme					•					•
Eacy grid biller for left - and right-handed operators		61 6	_	_	_	_	•	•	_	_
Februarie   Febr		01 0	•						•	
Folding stand-on platform	al	, , ,	_	_	_	_	•	•	_	_
Folding stand-on platform	3ene	Low-maintenance rotary current drive	•					•	•	•
Cold store variant		Folding stand-on platform	_	_	0	0	_	_	_	0
Adjustable DIN-A4 writing pad  Drive wheel tyres, polyurethane, profiled  Drive wheel tyres, polyurethane, soft  Drive wheel tyres, polyurethane, soft, natural-coloured  Drive wheel tyres, polyurethane, soft, natural-coloured  Drive wheel tyres, polyurethane, soft, natural-coloured, profiled  Drive wheel tyres, polyurethane, soft, natural-coloured, profiled  Drive wheel tyres, polyurethane, soft, natural-coloured, profiled  Drive wheel tyres, solid nubber  Drive wheel tyres, polyurethane, single  Load roller tyres, polyurethane, single  Load roller tyres, polyurethane, single  Load roller tyres, polyurethane, single  greased axes and lifting links  Drive tyres, polyurethane, single  greased axes and lifting links  OPTISPEED: controls the speed in accordance with the tiller angle  Orcep speed function and lifting/lowering with vertical tiller  OPTISPEED: controls the speed in accordance with the tiller angle  Orcep speed function and lifting/lowering with vertical tiller  OPTISPEED: controls the speed in accordance with the tiller angle  Orcep speed function and lifting/lowering with vertical tiller  OPTISPEED: controls the speed in accordance with the tiller angle  Orcep speed function and lifting/lowering with vertical tiller  OR O		Various fork lengths	0	0	0	0	0	0	0	0
Drive wheel tyres, polyurethane, soft  Drive wheel tyres, polyurethane, soft  O O O O O O O O O O O O O O O O O O O		Cold store variant	0	0	0	0	0	0	0	0
Drive wheel tyres, polyurethane, profiled		Adjustable DIN-A4 writing pad	0	0	0	0	0	0	0	0
Drive wheel tyres, polyurethane, soft, and prive wheel tyres, polyurethane, soft, natural-coloured Drive wheel tyres, polyurethane, soft, natural-coloured Drive wheel tyres, polyurethane, soft, natural-coloured, profiled OOOOOOOOOOOOOOOOOOOOOOOOOOOOOOOOOOOO		Drive wheel tyres, polyurethane	•		•	•	•	•	•	•
Drive wheel tyres, polyurethane, soft, natural-coloured   ○		Drive wheel tyres, polyurethane, profiled	0	0	0	0	0	0	0	0
Drive wheel tyres, polyurethane, soft, natural-coloured, profiled O O O O O O O O O O O O O O O O O O O		Drive wheel tyres, polyurethane, soft	0		0	0	_	_	0	0
Drive wheel tyres, polyurethane, soft, profiled		Drive wheel tyres, polyurethane, soft, natural-coloured	_		0	_	0	0	_	_
Drive wheel tyres, solid rubber					_			_		0
Load roller tyres, polyurethane, single Load roller tyres, polyurethane, single Load roller tyres, polyurethane, single greased axes and lifting links Load roller tyres, polyurethane, single greased axes and lifting links Load roller tyres, polyurethane, single greased axes and lifting links Load roller tyres, polyurethane, single greased axes and lifting links Load roller tyres, polyurethane, single greased axes and lifting links OPTISPEED: controls the speed in accordance with the tiller angle OPTISPEED: controls the speed in accordance with the tiller angle OPTISPEED: controls the speed in accordance with the tiller angle OPTISPEED: controls the speed in accordance with the tiller angle OPTISPEED: controls the speed in accordance with the tiller angle OPTISPEED: controls the speed in accordance with the tiller angle OPTISPEED: controls the speed in accordance with the tiller angle OPTISPEED: controls the speed in accordance with the tiller angle OPTISPEED: controls the speed in accordance with the tiller angle OPTISPEED: controls the speed in accordance with the tiller angle OPTISPEED: controls the speed in accordance with the tiller angle OPTISPEED: controls the speed in accordance with the tiller angle OPTISPEED: controls the speed in accordance with the tiller angle OPTISPEED: controls the speed in accordance with the tiller angle OPTISPEED: controls the speed in accordance with the tiller angle OPTISPEED: controls the speed in accordance with the tiller angle OPTISPEED: controls the speed in accordance with the tiller angle OPTISPEED: controls the speed in accordance with the tiller angle OPTISPEED: controls the speed in accordance with the tiller angle OPTISPEED: controls the speed in accordance with the tiller angle OPTISPEED: controls the speed in accordance with the tiller angle OPTISPEED: controls the speed in accordance with the tiller angle OPTISPEED: controls the speed in accordance with the single speed accordance with accordance with the single speed accordance with the speed accordance with th		3 71 3 7 71	0	0	0	0	_	_	0	0
Load roller tyres, polyurethane, single Load roller tyres, polyurethane, single Load roller tyres, polyurethane, single greased axes and lifting links Load roller tyres, polyurethane, single greased axes and lifting links Load roller tyres, polyurethane, single greased axes and lifting links Load roller tyres, polyurethane, single greased axes and lifting links Load roller tyres, polyurethane, single greased axes and lifting links OPTISPEED: controls the speed in accordance with the tiller angle OPTISPEED: controls the speed in accordance with the tiller angle OPTISPEED: controls the speed in accordance with the tiller angle OPTISPEED: controls the speed in accordance with the tiller angle OPTISPEED: controls the speed in accordance with the tiller angle OPTISPEED: controls the speed in accordance with the tiller angle OPTISPEED: controls the speed in accordance with the tiller angle OPTISPEED: controls the speed in accordance with the tiller angle OPTISPEED: controls the speed in accordance with the tiller angle OPTISPEED: controls the speed in accordance with the tiller angle OPTISPEED: controls the speed in accordance with the tiller angle OPTISPEED: controls the speed in accordance with the tiller angle OPTISPEED: controls the speed in accordance with the tiller angle OPTISPEED: controls the speed in accordance with the tiller angle OPTISPEED: controls the speed in accordance with the tiller angle OPTISPEED: controls the speed in accordance with the tiller angle OPTISPEED: controls the speed in accordance with the tiller angle OPTISPEED: controls the speed in accordance with the tiller angle OPTISPEED: controls the speed in accordance with the tiller angle OPTISPEED: controls the speed in accordance with the tiller angle OPTISPEED: controls the speed in accordance with the tiller angle OPTISPEED: controls the speed in accordance with the tiller angle OPTISPEED: controls the speed in accordance with the single speed accordance with accordance with the single speed accordance with the speed accordance with th	yres	* *								
Load roller tyres, polyurethane, single greased axes and lifting links  Load roller tyres, polyurethane, single greased axes and lifting links  Load roller tyres, polyurethane, tandem greased axes and lifting links  OPTISPEED: controls the speed in accordance with the tiller angle  Creep speed function and lifting/lowering with vertical tiller  Creep speed function and lifting/lowering with vertical tiller  FleetManager: access authorisation, shock detection, reports  O O O O O O O O O O O O O O O O O O O	<u> </u>	3 7 71	_	_	_	_	_		_	_
Load roller tyres, polyurethane, single greased axes and lifting links  OPTISPEED: controls the speed in accordance with the tiller angle OPTISPEED: controls the speed in accordance with the tiller angle OPTISPEED: controls the speed in accordance with the tiller angle OPTISPEED: controls the speed in accordance with the tiller angle OPTISPEED: controls the speed in accordance with the tiller angle OPTISPEED: controls the speed in accordance with the tiller angle OPTISPEED: controls the speed in accordance with the tiller angle OPTISPEED: controls the speed in accordance with the tiller angle OPTISPEED: controls the speed in accordance with the tiller angle OPTISPEED: controls the speed in accordance with the tiller angle OPTISPEED: controls the speed in accordance with the tiller angle OPTISPEED: controls the speed in accordance with the tiller angle OPTISPEED: controls the speed in accordance with the tiller angle OPTISPEED: controls the speed in accordance with the tiller angle OPTISPEED: controls the speed in accordance with the tiller angle OPTISPEED: Controls the speed in accordance with the tiller angle OPTISPEED: OPTIS										
Greased axes and lifting links			•				0	0	_	_
greased axes and lifting links		greased axes and lifting links	0	0	0	0		_	_	
Creep speed function and lifting/lowering with vertical tiller OOOOOOOOOOOOOOOOOOOOOOOOOOOOOOOOOOO		greased axes and lifting links			0	0	0		_	_
FleetManager: access authorisation, shock detection, reports  O O O O O O O O O O O O O O O O O O O		'		_				_		
PIN code access			_	_	_	_	_	_	_	_
Load backrest Load end working lights SafetyLight, load end SafetyLight, load end Battery compartment for 134-150 Ah battery, for changing batteries with a crane Battery compartment for 200-250 Ah battery, for changing batteries with a crane Battery compartment for 200-250 Ah batteries for lateral battery change with chassis Battery compartment for 300-375 Ah battery, for changing batteries with a crane Battery compartment for 300-375 Ah batteries for lateral batteries with a crane Battery compartment for 300-375 Ah batteries for lateral batteries with a crane Battery compartment for 300-375 Ah batteries for lateral battery change with changing rack Battery compartment for 400-500 Ah batteries with a crane Battery compartment for 400-500 Ah batteries for lateral battery with a crane Battery compartment for 400-500 Ah batteries for lateral battery with a crane Battery compartment for 400-500 Ah batteries for lateral battery Lind change for wet-cell batteries/gel batteries  O O O O O O O O O O O O O O O O O O O										_
Load backrest Load end working lights SafetyLight, load end SafetyLight, load end Battery compartment for 134-150 Ah battery, for changing batteries with a crane Battery compartment for 200-250 Ah battery, for changing batteries with a crane Battery compartment for 200-250 Ah batteries for lateral battery change with chassis Battery compartment for 300-375 Ah batteries for lateral batteries with a crane Battery compartment for 300-375 Ah batteries for lateral batteries with a crane Battery compartment for 300-375 Ah batteries for lateral batteries with a crane Battery compartment for 300-375 Ah batteries for lateral battery change with changing rack Battery compartment for 400-500 Ah batteries with a crane Battery compartment for 400-500 Ah batteries for lateral battery with a crane Battery compartment for 400-500 Ah batteries for lateral battery with a crane Battery compartment for 400-500 Ah batteries for lateral battery Lind change for wet-cell batteries/gel batteries  O O O O O O O O O O O O O O O O O O O	fety			_	_		_	_	_	_
Load end working lights  SafetyLight, load end  Battery compartment for 134-150 Ah battery, for changing batteries with a crane  Battery compartment for 200-250 Ah battery, for changing batteries with a crane  Battery compartment for 200-250 Ah batteries for lateral battery change with chassis  Battery compartment for 300-375 Ah battery, for changing batteries with a crane  Battery compartment for 300-375 Ah batteries for lateral battery change with changing rack  Battery compartment for 300-375 Ah batteries for lateral battery change with changing rack  Battery compartment for 400-500 Ah batteries for lateral battery change with changing rack  Battery compartment for 400-500 Ah batteries for lateral battery change with changing rack  Built-in charger for wet-cell batteries/gel batteries  Built-in charger for wet-cell batteries/gel batteries  O O O O O O O O O O O O O O O O O O O	SS									_
SafetyLight, load end  Battery compartment for 134–150 Ah battery, for changing batteries with a crane  Battery compartment for 200–250 Ah battery, for changing batteries with a crane  Battery compartment for 200–250 Ah batteries for lateral battery change with chassis  Battery compartment for 300–375 Ah battery, for changing batteries with a crane  Battery compartment for 300–375 Ah batteries for lateral battery compartment for 300–375 Ah batteries for lateral battery change with changing rack  Battery compartment for 400–500 Ah battery, for changing batteries with a crane  Battery compartment for 400–500 Ah battery, for changing batteries with a crane  Battery compartment for 400–500 Ah battery, for changing batteries with a crane  Battery compartment for 400–500 Ah batteries for lateral battery change with changing rack  Built-in charger for wet-cell batteries/gel batteries  O O O O O O O O O O O O O O O O O O O				O	O	O			O	O
Battery compartment for 134-150 Ah battery, for changing batteries with a crane  Battery compartment for 200-250 Ah battery, for changing batteries with a crane  Battery compartment for 200-250 Ah batteries for lateral battery change with chassis  Battery compartment for 300-375 Ah batteries for changing batteries with a crane  Battery compartment for 300-375 Ah batteries for lateral batteries with a crane  Battery compartment for 300-375 Ah batteries for lateral batteries with a crane  Battery compartment for 400-500 Ah batteries for lateral batteries with a crane  Battery compartment for 400-500 Ah batteries for lateral battery change with changing rack  Battery compartment for 400-500 Ah batteries for lateral battery change with changing rack  Built-in charger for wet-cell batteries/gel batteries  O O O O O O O O O O O O O O O O O O O										
with a crane  Battery compartment for 200-250 Ah batteries for lateral battery change with chassis  Battery compartment for 300-375 Ah batteries for changing batteries with a crane  Battery compartment for 300-375 Ah batteries Battery compartment for 300-375 Ah batteries with a crane  Battery compartment for 300-375 Ah batteries for lateral battery change with changing rack  Battery compartment for 400-500 Ah batteries with a crane  Battery compartment for 400-500 Ah batteries of lateral battery change with changing rack  Battery compartment for 400-500 Ah batteries for lateral battery change with changing rack  Built-in charger for wet-cell batteries/gel batteries  O O O O O  82 Ah STILL Li-ion battery O O O O O O  164 Ah STILL Li-ion battery O O O O O  164 Ah STILL Li-ion battery O O O O O  165 Ah STILL Li-ion battery O O O O O  166 Ah STILL Li-ion battery O O O O O  167 O  168 Ah STILL Li-ion battery O O O O O  169 O  160 O		, , ,	_	_	_	_	O	O	_	_
with a crane  Battery compartment for 200-250 Ah batteries for lateral battery change with chassis  Battery compartment for 300-375 Ah battery, for changing batteries with a crane  Battery compartment for 300-375 Ah batteries of rateral battery change with changing rack  Battery compartment for 300-375 Ah batteries of rateral battery change with changing rack  Battery compartment for 400-500 Ah batteries or lateral batteries with a crane  Battery compartment for 400-500 Ah batteries for lateral battery change with changing rack  Battery compartment for 400-500 Ah batteries for lateral battery change with changing rack  Battery compartment for 400-500 Ah batteries for lateral battery change with changing rack  Battery compartment for 400-500 Ah batteries for lateral battery change with changing rack  Battery compartment for 400-500 Ah batteries for lateral battery change with changing rack  Battery compartment for 400-500 Ah batteries for lateral battery change with changing rack  Battery compartment for 400-500 Ah batteries for lateral battery change with changing rack  Battery compartment for 400-500 Ah batteries for lateral battery change with changing rack  Battery compartment for 400-500 Ah batteries for lateral battery change with changing rack  Battery compartment for 400-500 Ah batteries for lateral battery change with changing rack  Battery compartment for 400-500 Ah batteries for lateral battery change with changing rack  Battery compartment for 400-500 Ah batteries changing batteries change with changing rack  Battery compartment for 400-500 Ah batteries changing batteries change with changing rack  Battery compartment for 400-500 Ah batteries changing batteries change with changing rack  Battery compartment for 400-500 Ah batteries changing batteries change with changing rack  Battery compartment for 400-500 Ah batteries changing batteries change with changing rack  Battery compartment for 400-500 Ah batteries changing batteries changing batteries changing batteries changing batteries changing batter		with a crane	•	•	_	_	_	_	•	
change with chassis  Battery compartment for 300-375 Ah battery, for changing batteries with a crane  Battery compartment for 300-375 Ah batteries for lateral battery change with changing rack  Battery compartment for 400-500 Ah battery, for changing batteries with a crane  Battery compartment for 400-500 Ah battery, for changing batteries with a crane  Battery compartment for 400-500 Ah batteries for lateral battery change with changing rack  Built-in charger for wet-cell batteries/gel batteries  O O O O O O O O O O O O O O O O O O O		with a crane	0	0	•	_	•	•	_	•
with a crane with a crane Battery compartment for 300-375 Ah batteries for lateral battery change with changing rack Battery compartment for 400-500 Ah battery, for changing batteries with a crane Battery compartment for 400-500 Ah batteries for lateral battery change with changing rack Built-in charger for wet-cell batteries OOOOOOOOOOOOOOOOOOOOOOOOOOOOOOOOOOOO					0		0	0	_	0
Battery compartment for 400–500 Ah batteries for lateral battery change with changing rack  Built-in charger for wet-cell batteries/gel batteries  OOOOOOOOOOOOOOOOOOOOOOOOOOOOOOOOOOO	E		_	_	_	•	0	0	_	_
Battery compartment for 400–500 Ah batteries for lateral battery change with changing rack  Built-in charger for wet-cell batteries/gel batteries  OOOOOOOOOOOOOOOOOOOOOOOOOOOOOOOOOOO	syster		_	_	_	0	0	0	_	_
changé with changing rack       — — — — — — — — — — — — — — — — — — —	3attery		_	_	_	_	0	0	_	_
82 Ah STILL Li-ion battery       O O — — — — O         164 Ah STILL Li-ion battery       O O — — — — O         164 Ah STILL Li-ion battery       O O — O O — O			_	_	_	_	0	0	_	_
164 Ah STILL Li-ion battery       O       O       —       —       —       O         164 Ah STILL Li-ion battery       —       O       O       —       O       O		Built-in charger for wet-cell batteries/gel batteries	0	0	0	0	0	0	0	0
164 Ah STILL Li-ion battery — O O — O — O		82 Ah STILL Li-ion battery	0	0	_	_	_	_	_	0
·		164 Ah STILL Li-ion battery	0	0	_	_	_	_	_	0
410 Ah STILL Li-ion battery — O O — O — O		164 Ah STILL Li-ion battery				_			_	
		410 Ah STILL Li-ion battery	_	0	0	_	0	0	_	0

● Standard ○ Option — Not available







STILL Materials Handling Ltd

Aston Way

Leyland Preston

PR26 7UX

Tel.: +44 (0)845 603 6827

STILL Materials Handling Ltd

Jacks Way

Hill Barton

Business Park

Clyst St. Mary

Exeter

EX5 1FG

Tel.: +44 (0)345 603 6827

info@still.co.uk

For further information please visit:

www.still.co.uk

STILL is certified in the following areas: Quality management, occupational safety, environmental protection and energy management.



