

# **EXV Technical Data** High Lift Pallet Truck

EXV 10 Basic/Li-Ion

EXV 10/Li-lon

EXV 12 (i)/Li-lon

EXV 14 C (i)/Li-lon

EXV 14 (i)/Li-lon

EXV 14 D/Li-lon





		ŧ			
			i	ì.	
			٠	#	į
		e	r	'n	à
		И	ı.	а	ł
*	٩			99	

1.1	Manufacturer				STILL	STILL	STILL			STILL			STILL			STILL		
1.2					EXV 10 Basic/Li-lon	EXV 10/Li-lon	EXV 12/Li-lo	n		EXV 12i			EXV 14 C/Li-l	on		EXV 14i C		
ζ0	Mast				Single	Tele HiLo			Triplex		HiLo	Triplex		HiLo	Triplex		HiLo	Triplex
1.3					Electric	Electric	Electric	11120	THP10X	Electric	11120	TTIPTOX	Electric	11120	TTIPION	Electric	11120	Triplex
_ =	Operator type				Pedestrian	Pedestrian	Pedestrian			Pedestrian			Pedestrian			Pedestrian		
ily 1.5			Ω	kσ	1000	1000	1200			1200			1400			1400		
	Load centre distance		C	mm		600	600			600			600			600		
1.8			Х		715 ¹	695 <sup>1</sup>	695 <sup>1</sup>	695 ¹	638	709 <sup>3</sup>	709 <sup>3</sup>	652³	721	721	697	641 <sup>3</sup>	641 <sup>3</sup>	617³
1.9	Wheel base		У	mm	1157 Li-lon: 1177	1157 Li-lon: 1177	1157 Li-lon: 1177			1291			1322			1256 <sup>3, 5</sup>		
<u>در</u> 2.1	Service weight incl. battery			kg	708	788	788	788	935	909	909	1056	1042	1042	1174	1048	1048	1180
-E 2.2	Axle loading laden dri	ive end/load end		kg	670/1038	695/1093	720/1268	720/1268	770/1365	759/1350	759/1350	814/1442	813/1629	813/1629	868/1707	872/1576	872/1576	925/1655
≥ 2.3	Axle loading unladen dri	ive end/load end		kg	518/190	572/216	572/216	572/216	651/284	643/266	643/266	710/346	736/307	736/307	816/359	742/307	742/307	820/360
3.1	Tyres				Solid rubber	Polyurethane	Polyurethane			Polyurethane			Polyurethane			Polyurethane		
· <b>9</b> 3.2		drive end			Ø 230 x 75	Ø 230 x 75	Ø 230 x 75		Ø 230 x 75			Ø 230 x 75			Ø 230 x 75			
()	Tyre size	load end			1x Ø 85 x 100	1x Ø 85 x 100	1x Ø 85 x 100	)		1x Ø 85 x 85			1x Ø 85 x 100			1x Ø 85 x 85		
3.4		1000 0110			Ø 140 x 54	Ø 140 x 54	Ø 140 x 54			Ø 140 x 54			Ø 140 x 54			Ø 140 x 54		
3.5		ive end/load end			1 x -1/2	1 x -1/2	1 x -1/2			1 x -1/2			1 x -1/2			1 x -1/2		
3.6	` ,	ive end/load end	b <sub>10</sub> /b <sub>11</sub>		518/380	518/380	518/380			518/380			518/380			518/380		
	Height	mast lowered		mm	,	mast table	010,000		See	mast table			010/000		See m	ast table		
4.3		111406 10110104	h <sub>2</sub>	mm		mast table				mast table						ast table		
	Lift		h <sub>3</sub>	mm		mast table				mast table						ast table		
4.5		mast extended		mm		mast table				mast table						ast table		
	Initial lift		h <sub>5</sub>	mm		-			366	130					366 111	130		
4.9		min./max.	-		740/1230	740/1230	740/1230			740/1230			740/1230			740/1230		
	5 Fork height, lowered		h <sub>13</sub>	mm	,	86	86			86			86			86		
4.1	Fork neight, lowered		II13	111111	1768	1788	1788	1788	1845									
iois —	Overall length		I <sub>1</sub>	mm	Li-lon: 1788	Li-lon: 1808		Li-lon: 1808	Li-lon: 1865	1907	1907	1964	19276	19276	1951 6	1940 <sup>5, 6</sup>	1940 5, 6	1964 <sup>5, 6</sup>
.E	Length to face of forks		l <sub>2</sub>	mm	Li-lon: 638 1	Li-lon: 658 1	Li-lon: 658 1		Li-lon: 715	757 1	757¹	814	777	777	801	790 <sup>5</sup>	790 <sup>5</sup>	814 5
	Overall width		b <sub>1</sub>	mm		800	800	2	(0.4400.44450	800	-0	(0.4400.44450	800			800	-0	
	2 Fork dimensions		s/e/l		65/180/1150	65/180/1150	65/180/115		60/180/1150	65/180/11	50		55/182/1150			55/182/11	00	
	Fork carriage width		b <sub>3</sub>		534 1	534 ¹	534 1	534 <sup>1</sup>	710	534		710	780			780		
	Overall fork width		b <sub>5</sub>	mm		560	560			560			560			560		
4.3	2 Ground clearance, centre of wheel base		m <sub>2</sub>	mm		30	30		0	20/150			30			20		
4.3	Aisle width for pallets 800 x 1200 lengthways		Ast	mm	2247 Li-lon: 2267	2263/2251 <sup>2</sup> Li-lon: 2283/2271 <sup>2</sup>	2263/2251 <sup>2</sup> Li-lon: 2283/2	271 <sup>2</sup>	2308/2296 <sup>2</sup> Li-lon: 2328/2316 <sup>3</sup>	2391/2378	<sup>3</sup> /2369 <sup>2, 3</sup>	2434/2423 3 /2414 2, 3	2397/2389 2		2416/24082	2398 3, 5/238	39 <sup>2, 3, 5</sup>	2418 3, 5/2409 2, 3, 5
	5 Turning radius		Wa	mm	1418 Li-lon: 1438	1418/1406 <sup>2</sup> Li-lon: 1438/1426 <sup>2</sup>	1418/1406 <sup>2</sup> Li-lon: 1438/	1426 <sup>2</sup>		15444/1535	5 <sup>2, 3</sup>		1573 <sup>4</sup> /1565 <sup>2,</sup>	4		1511 <sup>4, 5</sup> /150	)2 <sup>2, 4, 5</sup>	
	Travel speed	laden/unladen			6.0/6.0	6.0/6.0	6.0/6.0			6.0/6.0			6.0/6.0			6.0/6.0		
- 0	1 Travel speed, backwards	laden/unladen			6.0/6.0	6.0/6.0	6.0/6.0			6.0/6.0			6.0/6.0			6.0/6.0		
	Lift speed	laden/unladen		-	0.12/0.16			0.15/0.26		0.15/0.30			0.14/0.25			0.14/0.25		
5.3		laden/unladen			0,23/0,23			0.29/0.31	0.29/0.31		0.29/0.31		0.34/0.26	0.34/0.19	0.29/0.19		0.34/0.19	0.29/0.19
_	Max. gradeability kB 5	laden/unladen			5/10	5/10	5/10			7/15			5/10			7/15		
<b>&amp;</b> 5.9		laden/unladen			8.0/7.0	8.0/7.0	8.3/7.0			8.4/7.5			8.0/7.0			8.0/7.0		
5.1	Service brake				Electromagnetic	Electromagnetic	Electromagne	tic		Electromagn	etic		Electromagneti	ic		Electromagn	etic	
6.1	Drive motor rating S2 = 60 min				1.2	1.2	1.2			1.2			1.2			1.2		
6.2 و	Lift motor rating S3 = 15%			kW	2.2/5%	1.5/7%	3.2/10%			3.2/10%			3.2/10%			3.2/10%		
6.3	Battery according to DIN 43531/35/36 A, B, C	C, no			No	No	No			No			DIN 43535 B -	No <sup>7</sup>		No		
6.4	, , , , , , , , , , , , , , , , , , , ,			V/Ah	24/150 Li-lon: 24/82	24/150 Li-lon: 24/82	24/150 Li-lon: 24/82			24/165			24/250 - 24/3 Li-lon: 24/82			24/250 - 24	/3158	
6.5					195/51 (A1)	195/51 (A1)	195/51 (A1)			200			212-263 <sup>7</sup> /51	(A1)		200 - 249 8		
6.6	Energy consumption according to VDI cycle			kWh/h	0.72	0.75	1.00			1.00			1.14			1.14		
8.1 ي	Drive control				AC control	AC control	AC control			AC control			AC control			AC control		
<b>≅</b> 8.4	Sound pressure level at driver's ear			dB(A)	65	65	65			65			67			67		

 $<sup>^{1}</sup>$  With fork width s = 60 mm for pallet cage  $I_2$  + 44 mm (measure x - 44 mm) for single mast + 35 mm (measure x - 35 mm) for tele and HiLo mast;  $b_3$  = 710 mm

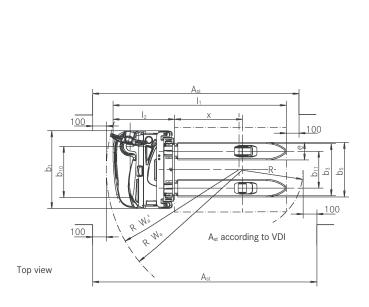
<sup>&</sup>lt;sup>2</sup> Values with tiller in creep speed position

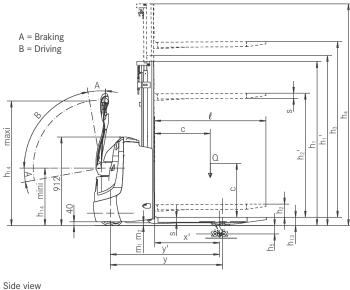
 $<sup>^3</sup>$  Initial lift raised; with initial lift lowered: EXV 12i (measure x + y + 71 mm); EXV 14i C (measure x + 80 mm)  $^4$  Initial lift raised; with initial lift lowered: EXV 12i W<sub>a</sub> + 67 mm; EXV 14i C + 75 mm

<sup>&</sup>lt;sup>5</sup> With tray 66: + 45 mm

<sup>6</sup> With fork length 1150 mm; with fork length 950: - 200 mm
7 With tray 65 (lateral battery change)

<sup>8</sup> With tray 66





# Mast Tables

				Single		Tele								
		EXV 10 Basic EXV				EXV 10 -	EXV 12 - EX	V 12i						
/ 12i	Height	h <sub>1</sub>	mm	1940	2390	1490	1690	1940	2140	2390	2590			
EX	Mast height with used free lift (h <sub>3</sub> = 150 mm)	h <sub>1</sub> '	mm	1940	2390	1565	1765	2015	2215	2465	2665			
10-	Free lift 1	h <sub>2</sub>	mm	1462	1912	150	150	150	150	150	150			
EX	Lift	hз	mm	1462	1912	2024	2424	2924	3324	3824	4224			
ш	Height, mast extended <sup>2</sup>	h <sub>4</sub>	mm	-	-	2502	2902	3402	3802	4302	4702			

				HiLo			Triplex				
				EXV 10 -	EXV 12 - EX	V 12i				EXV 12 - I	EXV 12i
/ 12	Height	h <sub>1</sub>	mm	1490	1690	1940	2140	2390	2590	1690	1940
X	Mast height with used free lift (h <sub>3</sub> = 150 mm)	h <sub>1</sub> '	mm	1490	1690	1940	2140	2390	2590	1690	1940
-01	Free lift 1	h <sub>2</sub>	mm	1012	1212	1462	1662	1912	2112	1212	1462
EX	Lift	hз	mm	2024	2424	2924	3324	3824	4224	3636	4386
ш	Height, mast extended <sup>2</sup>	h <sub>4</sub>	mm	2502	2902	3402	3802	4302	4702	4118	4868

<sup>&</sup>lt;sup>1</sup> With load backrest - 404 mm

<sup>&</sup>lt;sup>2</sup> With load backrest + 404 mm

				Tele						
O				EXV 14 C -	EXV 14i C					
<u>1</u>	Height	h <sub>1</sub>	mm	1415	1665	1915	2115	2365	2565	2815
EX	Mast height with used free lift (h <sub>3</sub> = 150 mm)	h <sub>1</sub> '	mm	1490	1740	1990	2190	2440	2640	2890
4 C-	Free lift 1	h <sub>2</sub>	mm	150	150	150	150	150	150	150
-	Lift	hз	mm	1844	2344	2844	3244	3744	4144	4644
EX	Height, mast extended <sup>2</sup>	h <sub>4</sub>	mm	2364	2864	3364	3764	4264	4664	5164

				HiLo							Triplex					
S				EXV 14	C - EXV	14i C										
1 <del>4</del>	Height	h <sub>1</sub>	mm	1415	1665	1915	2115	2365	2565	1665	1915	2065	2265	2315		
EX	Mast height with used free lift (h <sub>3</sub> = 150 mm)	$h_1'$	mm	1415	1665	1915	2115	2365	2565	1665	1915	2065	2265	2315		
4 C-	Free lift 1	h <sub>2</sub>	mm	895	1145	1395	1595	1845	2045	1145	1395	1545	1745	1795		
-	Lift	h <sub>3</sub>	mm	1844	2344	2844	3244	3744	4144	3516	4266	4716	5316	5466		
EX	Height, mast extended <sup>2</sup>	h <sub>4</sub>	mm	2364	2864	3364	3764	4264	4664	4036	4786	5236	5836	5986		

<sup>&</sup>lt;sup>1</sup> With load backrest - 566 mm

<sup>&</sup>lt;sup>2</sup> With load backrest + 566 mm HiLo: High stacking under low roof





Tangibly better: control elements can be easily differentiated by their tactile characteristics



Best suited to ramps: initial lift helps the EXV drive up ramps with ease



Optional initial lift gives greater ground clearance on uneven floors



Easy threading into the pallets: fast and precise operation thanks to rounded forks



Hands free: practical storage compartments and a writing pad with built-in clipboard  $\,$ 



Unauthorised access not possible: access authorisation by key,  $\ensuremath{\mathsf{PIN}}$  code, chip or card



# EXV 10 - EXV 14 C High Lift Pallet Truck Power meets innovation

Optimum utilisation of storage area: high storage compaction due to high residual load capacity

Always safe with OPTISPEED: travel speed adapts to tiller angle

Impressive reloading of pallets: fast operation due to compact dimensions



Everything you need to know about EXV pallet stackers fitted with unique OPTISPEED tillers. The speed of this manually guided warehouse assistant is automatically modified depending on the distance between the operator and the truck. The control elements of the tiller are not only equally suited to left and right-handed operators, but the operator does not even have to look during operation: all of the push buttons can be easily differentiated from each other without looking due to their tactile characteristics. They also can be reached comfortably with one hand without grasping.

And as if that wasn't enough: the truck is particularly impressive on ramps due to its stability and automatic stopping capability whenever the tiller is released. Sophisticated lower damping which smoothly slows down the lowering speed shortly before floor contact, protects goods during the storage processes. The EXV makes it possible for goods to be more densely packed in storage and easily removed than ever before. Its high residual load capacity and extraordinary mobility make this compact pallet truck unbeatable when it comes to moving a large quantities of goods quickly and safely in confined spaces using a manual device – regardless of being moved around the pre-storage area or placed onto shelving.

### **Extensive Equipment**

#### Power

- Enough power for multiple shifts: high battery capacity and optional lateral battery changing
- Extreme availability: the lithium-ion battery possesses incredible energy and allows for quick and easy interim charging
- Optimum utilisation of storage area: high storage compaction due to high residual load capacity
- Powerful, reliable and low-maintenance AC drive motor
- Impressive reloading of pallets due to excellent battery capacity

## Precision

- Compact and mobile: gets to work effortlessly in confined spaces and narrow aisles
- Two drive programs for extreme accuracy ECO and BOOST
- Precise work in tight spaces: sensitive lifting/lowering controls and optional inching function available
- Protection of the transported goods due to lower damping and precise lifting and lowering steering
- Fast and precise operation thanks to rounded forks for easy threading into the pallets

### Ergonomics

- Non-fatiguing operation thanks to ergonomically optimised control elements, which are suitable for both left and right-handed operators
- Fast operation, without needing to look at the buttons: buttons can be clearly differentiated by their tactile characteristics
- Optional lateral battery change for even greater availability

### Compactness

- Impressive reloading of pallets: fast operation due to compact dimensions
- Extremely mobile due to short and narrow design

# Safety

- Always safe out and about due to tiller angle-dependent speed: speed is automatically modified depending on the distance between the operator and the truck (not possible with EXV Basic)
- Safe operation in every situation due to perfectly positioned and sensitive impact plate
- Always the best view of the load and prongs thanks to wide mast
- Excellent driver safety due to automatic braking when tiller is released
- Safe operation even in confined spaces: curved tiller shape protects the driver from getting trapped in front

## **Environmental Responsibility**

- Low operating costs: low energy consumption and long maintenance intervals
- Energy efficient due to energy recovery when braking

# EXV 10 - EXV 14 C High Lift Pallet Truck Equipment Variants



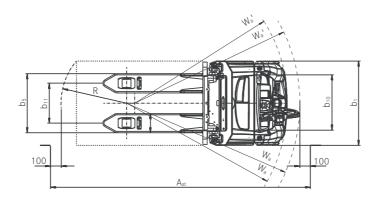
		EXV 10 Basic	EXV 10	EXV 12	EXV 12i	EXV 14 C	EXV 14i C
	Integrated storage facilities	•	•	•	•	•	•
	Easy-grip tiller for left and right-handed operators	•	•	•	•	•	•
<u>0</u>	Different driving programmes	•	•	•	•	•	•
General	Fork length 950 mm	_	_	_	_	0	0
9	Fork length 1000 mm	_	0	0	0	0	_
	Cold storage version	0	0	0	0	0	0
	Proportional valve technology for sensitive movements	_	•	•	•	•	•
	Single mast	•	_	_	_	_	_
	Tele mast	_	0	0	0	0	0
	HiLo	_	0	0	0	0	0
Mast	Triplex mast	_	_	0	0	0	0
Ma	Lift unit protective grille	•	•	•	•	•	•
	Protective mast screen made from polycarbonate	_	0	0	0	0	0
	Colour-coded load capacity diagram on the mast	_	0	0	0	0	0
	Initial lift	_	_	_	•	_	•
	Drive wheel tyres, polyurethane	•	•	•	•	•	•
	Drive wheel tyres, polyurethane, profiled	_	0	0	0	0	0
	Drive wheel tyres, solid rubber	_	0	0	0	0	0
	Drive wheel tyres, solid rubber, profiled	_	0	0	0	0	0
Wheels	Drive wheel tyres, solid rubber, natural-coloured	_	0	0	0	0	0
Whe	Drive wheel tyres, solid rubber, natural-coloured, profiled	_	0	0	0	0	0
	Load roller tyres, polyurethane, single	•	•	•	•	•	•
	Load roller tyres, polyurethane, tandem	_	0	0	0	0	0
	Powerful AC drive motor for very low maintenance costs	•	•	•	•	•	•
	Fully enclosed components which are impervious to dirt and dust	•	•	•	•	•	•
	FleetManager: access authorisation, shock detection, reports	0	0	0	0	0	0
	OPTISPEED tiller: max. driving speed controlled by the tiller angle	_	0	•	•	•	•
Safety	Driving at creep speed and lifting/lowering with vertical tiller	_	0	0	0	0	0
Saf	PIN code access	0	0	0	0	0	0
	Foot guard	0	0	0	0	0	0
	Load backrest	0	0	0	0	0	0
	Battery changing from the side with roller track	_	_	_	_	0	_
	Battery changing using crane	•	•	•	•	•	•
Ε	Battery compartment for 150 Ah to 200 Ah batteries	•	•	•	_	_	_
/ste	Battery compartment for 225 Ah to 235 Ah batteries	_	_	_	•	_	•
у s)	Battery compartment for 200 Ah to 250 Ah batteries	_	_	_	_	•	_
Battery system	Battery compartment for 240 Ah to 315 Ah batteries	_	_	_	_	_	0
B	Battery compartment for 240 Ah to 315 Ah batteries, for lateral battery change	_	_	_	_	0	_
	STILL Li-lon battery 82 Ah	0	0	0	_	0	_
	STILL Li-lon battery 164 Ah	0	0	0	_	0	_

<sup>●</sup> Standard ○ Option — Not available

		æ	
		ш	١.
		н	4
		商	a
-	_	ш	10
-	9	щ	Œ

11

1 1	Manufacturer			STILL	STILL	STILL	STILL	STILL	STILL	STILL	STILL	STILL
						EXV 14 D			EXV 16 D		EXV 20i	
1.2	Manufacturer's type designation			EXV 14/Li-lon Flectric	EXV 14i/Li-lon Electric	Electric	EXV 16/Li-lon Flectric	EXV 16i/Li-lon Electric	Electric	EXV 20 Electric	Electric	EXV 20 D Electric
	Drive				Pedestrian							Pedestrian
1.4	Operator type	0	l	Pedestrian		Pedestrian	Pedestrian	Pedestrian	Pedestrian	Pedestrian	Pedestrian	
bn	Rated capacity/rated load	Q	U	1400	1400 (2000) 1	1400/1000+1000 (2000) <sup>1</sup> 600	1600	1600 (2000) <sup>1</sup>	1600/1000+1000 (2000) <sup>1</sup> 600	2000	2000	2000/1000+1000 (2000)
1.6	Load centre distance	C	mm		600 724 <sup>2</sup> /646 <sup>2,3</sup>		600 724 <sup>2</sup>	724 <sup>2</sup> /646 <sup>2,3</sup>	924 <sup>2</sup> /846 <sup>2, 3</sup>	600 724 <sup>2</sup>	600 724 <sup>2</sup> /646 <sup>2,3</sup>	600
首 1.8 1.9	Load distance, centre of drive axle to fork	X		724 <sup>2</sup>	13114/12333,4	924 <sup>2</sup> /846 <sup>2, 3</sup> 1511 <sup>4</sup> /1433 <sup>3, 4</sup>	13114	13114/1233 <sup>3,4</sup>	1511 4/1433 3, 4	1425	1425/13473	924 2/846 2, 3
	Wheel base	У			13114/12333,4	11735	1178 5	111445	11735	1505 <sup>5</sup>	1439 5	1625 <sup>4</sup> /1547 <sup>3, 4</sup>
2.1	Service weight (incl. battery)		0	11785								14665
2.2	Axle loading, laden drive end/lo Axle loading, unladen drive end/lo			964/1614	889/1655	1109/1464 885/288	983/1795 867/311	896/1847 836/308	1144/1629 885/288	1307/2198 1063/441	1135/2303	1452/2014
	-	ad end	кд	867/311	836/308			,		,	1019/420	1076/390
3.1	Tyres			Polyurethane	Polyurethane	Polyurethane	Polyurethane	Polyurethane	Polyurethane	Polyurethane	Polyurethane	Polyurethane
3.2		ive end		Ø 230 x 90	Ø 230 x 90	Ø 230 x L90	Ø 230 x 90	Ø 230 x 90	Ø 230 x L90	Ø 230 x 90	Ø 230 x 90	Ø 230 x L90
O		ad end		Ø 85 x 85 (Ø 85 x 60) 6	Ø 85 x 85 (Ø 85 x 60) 6	Ø 85 x L85 (Ø 85 x L60) 6	Ø 85 x 85 (Ø 85 x 60) 6	Ø 85 x 85 (Ø 85 x 60) 6	Ø 85 x L85 (Ø 85 x L60) 6	Ø 85 x 85 (Ø 85 x 60) 6	Ø 85 x 105 (Ø 85 x 80) 6	Ø 85 x L85 (Ø 85 x L80) <sup>6</sup>
, w	Support castor size		mm	Ø 150 x 50	Ø 150 x 50	Ø 150 x L50	Ø 150 x 50	Ø 150 x 50	Ø 150 x L50	2x Ø 140 x 50	2x Ø 140 x 50	Ø 150 x L50
≥ 3.5	Number of wheels (x = driven) drive end/lo		'l	$1x + 1/2 (1x + 1/4)^6$	1x + 1/2 (1x + 1/4) 6	1x + 1/2 (1x + 1/4) 6	1x + 1/2 (1x + 1/4) 6	$1x + 1/2 (1x + 1/4)^6$	1x + 1/2 (1x + 1/4) 6	$1x + 1/2 (1x + 1/4)^6$	$1x + 1/2 (1x + 1/4)^6$	$1x + 1/2 (1x + 1/4)^6$
		ad end b <sub>10</sub> /k		534/380	534/380	534/380	534/380	534/380	534/380	534/380	534/380	534/380
4.2		owered h <sub>1</sub>	mm		See mast table			See mast table			See mast table	
	Free lift	h <sub>2</sub>	mm		See mast table			See mast table			See mast table	
4.4	Lift	h <sub>3</sub>	mm		See mast table			See mast table			See mast table	
		tended h <sub>4</sub>	mm		See mast table	110		See mast table	110	-	See mast table	110
4.6	Initial lift	h <sub>5</sub>	mm		110	110	000 /1050	110	110		110	110
4.9	0 01	./max. h <sub>14</sub>		800/1250	800/1250	800/1250	800/1250	800/1250	800/1250	800/1250	800/1250	800/1250
	Fork height, lowered	h <sub>13</sub>		86 1950 <sup>2,4</sup>	86 1950 <sup>2, 4</sup>	86 1950 <sup>2, 4</sup>	86 1950 <sup>2,4</sup>	86 1950 <sup>2,4</sup>	86 1950 <sup>2, 4</sup>	86 2065 <sup>2</sup>	86 2065 <sup>2</sup>	86
0	Overall length	*1		800 <sup>2, 4</sup>	800 <sup>2, 4</sup>	800 <sup>2, 4</sup>	800 <sup>2, 4</sup>	800 <sup>2, 4</sup>	800 <sup>2,4</sup>	915 <sup>2</sup>	915 <sup>2</sup>	2065 2, 4
<u>a</u>	Length to face of forks	l <sub>2</sub>				800 - 3, 1	800	800	800 -, 4	810	810	915 <sup>2</sup>
0	Overall width	b <sub>1</sub>		800 55 <sup>8</sup> /182/1150	800 55 8/182/1150	55 °/182/1150	558/182/1150	55 8/182/1150	55 8/182/1150		73 8 / 210 / 1150	800
	Fork dimensions	s/e/				780	780		780	73 °/210/1150 780		61/201/1150
	Fork carriage width	b <sub>3</sub>		780 560/680	780 560/680	560/255	560/680	780 560/680	560/255	580/680-570 <sup>8</sup>	780 580/680-570 <sup>8</sup>	780
	Distance between fork arms	b <sub>5</sub>		,	,	,	30			,	,	560/255
4.32	Ground clearance, centre of wheel base	m <sub>2</sub>	mm	30	20/1303	20/130 <sup>3</sup>		20/1303	20/130 <sup>3</sup>	20	20/130 <sup>3</sup>	20/130 <sup>3</sup>
4.34	Working aisle width for pallet 800 x 1200 lengthways	A <sub>st</sub>	mm	2348 <sup>4, 7, 10</sup> /2453 <sup>4, 7</sup> / 2465 <sup>4</sup>	2333 <sup>3, 4, 7, 10</sup> /2436 <sup>3, 4, 7</sup> / 2448 <sup>3, 4</sup>	2384 3, 4, 7, 10/2499 3, 4	2348 4, 7, 10/2453 4, 7/2465 4	2333 <sup>3, 4, 7,10</sup> /2436 <sup>3, 4, 7</sup> / 2448 <sup>3, 4, 10</sup>	2384 3, 4, 7,10 / 2499 3, 4	2462 <sup>7,10</sup> /2567 <sup>7</sup> /2579	2447 <sup>3, 7, 10</sup> /2550 <sup>3, 7</sup> /2562 <sup>3</sup>	2498 <sup>3, 4, 7,10</sup> /2613 <sup>3, 4</sup>
	Turning radius	Wa	mm	1526 <sup>4, 7, 10</sup> /1631 <sup>4, 7</sup> /1643 <sup>4</sup>	1450 <sup>3, 4, 7, 10</sup> /1553 <sup>3, 4, 7</sup> /1565 <sup>3, 4</sup>	1650 3, 4, 7, 10/1765 3, 4	1526 4, 7, 10/1631 4, 7/1643 4	1450 <sup>3, 4, 7,10</sup> /1553 <sup>3, 4, 7</sup> /1565 <sup>3, 4</sup>	1650 3, 4, 7,10 / 1765 3, 4	1640 7, 10/1745 7/1757	1564 3, 7, 10/1667 3, 7/1679 3	1764 3, 4, 7,10 / 1879 3, 4
5.1	Travel speed laden/u	ınladen	km/h	6.0/6.0	6.0/6.0	6.0/6.0	6.0/6.0	6.0/6.0	6.0/6.0	6.0/6.0	6.0/6.0	6.0/6.0
5.2	Lift speed laden/u	ınladen	m/s	0.16/0.30	0.16/0.30	0.16/0.30	0.15/0.30	0.15/0.30	0.15/0.30	0.15/0.30	0.15/0.30	0.15/0.30
5.3	Lowering speed laden/u	ınladen	m/s	0.40/0.35	0.40/0.35	0.40/0.35	0.40/0.35	0.40/0.35	0.40/0.35	0.31/0.31	0.31/0.31	0.31/0.31
5.8	Max. gradeability kB 5 laden/u	ınladen	%	10.0 <sup>9</sup> /23.0 <sup>9</sup>	8.0/22.0	10.0 <sup>9</sup> /22.0	10.0 9/23.0 9	8.0/22.0	10.0 9/22.0	8.0 <sup>9</sup> /23.0 <sup>9</sup>	8.0/23.0	8.0/23.0
5.10	Service brake			Electromagnetic	Electromagnetic	Electromagnetic	Electromagnetic	Electromagnetic	Electromagnetic	Electromagnetic	Electromagnetic	Electromagnetic
6.1	Drive motor, rating S2 = 60 min			1.5	1.5	1.5		1.5	1.5	1.5	1.5	1.5
<b>e</b> 6.2	Lift motor, rating at S3 15%		kW	3.2	3.2	3.2	3.2	3.2	3.2	3.2	3.2	3.2
6.3	Battery according to DIN 43531/35/36 A, B, C, no			2PzS	2PzS	2PzS	2PzS	2PzS	2PzS	3PzS	3PzS	3PzS
6.4	Battery voltage/rated capacity $K_{\scriptscriptstyle 5}$		V/Ah	24/230 Li-lon: 24/205	24/230 Li-lon: 24/205	24/230	24/230 Li-lon: 24/205	24/230 Li-lon: 24/205	24/230	24/345	24/345	24/345
6.5	Battery weight ±5% (depends on make)		kg	212	212	212	212	212	212	288	288	288
6.6	Energy consumption according to VDI cycle		kWh/h	1.14	1.24	1.24	1.15	1.25	1.25	1.44	1.57	1.62
8.1	Drive control			AC control	AC control	AC control	AC control	AC control	AC control	AC control	AC control	AC control
8.4	Sound pressure level at driver's ear		dB(A)	≤66	≤66	≤66	≤66	≤66	≤66	≤66	≤66	≤66



A = Braking B = Driving

Top view Side view

 $<sup>^{\</sup>rm 1}$  Load capacity on initial lift  $^{\rm 2}$  With Tele or HiLo mast (x -26 mm; I $_{\rm 1}$  and I $_{\rm 2}$  +26 mm with Triplex mast)

<sup>3</sup> Wheel arms raised

<sup>&</sup>lt;sup>4</sup> +75 mm with 3PzS and +150 mm with 4PzS

 $<sup>^{5}</sup>$  All load values applicable to trucks with tele masts  $h_{1}$  = 1915 mm

<sup>6</sup> With tandem rollers

Values with creep speed drawbar
 Preferred while using a pallet cage; a carriage with forks thickness s = 61 mm is also available
 With sharp-edged ramp break-over angle

<sup>10</sup> Values refer to the chassis

# EXV 14 - EXV 20 High Lift Pallet Truck Mast Tables

				Tele						
- <u>+</u> :5				EXV 14 - EX	(V 14i - EXV 1	6 - EXV 16i				
4 -	Height	h <sub>1</sub>	mm	1415	1665	1915	2115	2365	2565	2815
	Mast height with used free lift (h <sub>3</sub> = 150 mm)	h <sub>1</sub> '	mm	1490	1740	1990	2190	2440	2640	2890
16-	Free lift <sup>2</sup>	h <sub>2</sub>	mm	150	150	150	150	150	150	150
EXV 1	Lift	h <sub>3</sub>	mm	1844	2344	2844	3244	3744	4144	4644
шш	Height, mast extended <sup>3</sup>	h <sub>4</sub>	mm	2364	2864	3364	3764	4264	4664	5164

				HiLo						Triple	(							
4i- 16i				EXV 1	4 - EXV	14i - EX	(V 16 - I	EXV 16i										
EXV 14 - EXV 14i - EXV 16 - EXV 16i EXV 14/16 D	Height	h <sub>1</sub>	mm	1415	1665	1915	2115	2365	2565	1665	1915	2065	2165	2265	2315	2365	2365	2515
Ð-7	Free lift 1	h <sub>2</sub>	mm	895	1145	1395	1595	1845	2045	1145	1395	1545	1645	1745	1795	1845	1845	1995
4 1 ×	Lift	h <sub>3</sub>	mm	1844	2344	2844	3244	3744	4144	3516	4266	4716	5016	5316	5466	5616	5616	6066
	Height, mast extended <sup>3</sup>	h <sub>4</sub>	mm	2364	2864	3364	3764	4264	4664	4036	4786	5236	5536	5836	5986	6136	6136	6586

<sup>&</sup>lt;sup>1</sup> - 566 mm with load backrest

<sup>&</sup>lt;sup>3</sup> + 566 mm with load backrest (height above the forks 1000 mm)

				Tele			HiLo			Triplex		
				EXV 20 -	EXV 20i							
20i	Height	h <sub>1</sub>	mm	1915	2115	2365	1915	2115	2365	1665	1915	2065
N O	Mast height with used free lift (h <sub>3</sub> = 150 mm)	h <sub>1</sub> '	mm	1990	2190	2440	-	-	-	-	-	-
20 - EXV EXV 20 D	Free lift 1	h <sub>2</sub>	mm	-	-	-	1315	1515	1765	1065	1315	1465
V 20	Free lift <sup>2</sup>	h <sub>2</sub>	mm	150	150	150	-	-	-	-	-	-
8	Lift	h <sub>3</sub>	mm	2684	3084	3584	2684	3084	3584	3276	4026	4476
	Height, mast extended <sup>3</sup>	h <sub>4</sub>	mm	3284	3684	4184	3284	3684	4184	3876	4626	5076



 $<sup>^{2}</sup>$  With increased mast height  $h_{1}{}^{\prime}$ 

 $<sup>^1</sup>$  - 566 mm with load backrest  $^2$  With increased mast height  $h_1{}^1$   $^3$  + 566 mm with load backrest (height above the forks 1080 mm) HiLo: High stacking under low roof




Safety in production: depending on tiller angle, speed is automatically adapted to the distance between the operator and the truck



High turnover performance due to double deck transport of non-stackable goods




Everything in view, all the time: colour display with a range of languageindependent symbols shows you all of the important functions at a glance



Precise in all situations: creep speed also makes it possible to manoeuvre in the most confined of spaces



STILL free view mast always ensures the best view of the tips of the forks



Optional initial lift gives more ground clearance on uneven floors

# EXV 14 - EXV 20 High Lift Pallet Truck Power meets innovation

Optimum utilisation of storage area: high storage compaction due to very high residual load capacity

Everything in view, all the time: colour display with a range of language-independent symbols shows you all of the important functions at a glance

Always available: battery capacities of up to 375 Ah and Li-lon enable long periods of operation

Stronger and more intelligent than the rest – that's the STILL EXV 14-20 high lift pallet truck. Two of its stand-out features are its huge residual load capacity and its smart colour display. The latter provides the operator with basic information, the truck status or the battery's state of charge at a glance at all times, and different language-independent symbols provide optimum support in operation. The smart and extremely mobile warehouse organiser moves pallets weighing up to 2,000 kg quickly, safely and reliably. It can achieve unprecedented reloading of pallets thanks to its powerful and low-maintenance motor and its precise control elements, which are suitable for either left- or right-handed operators.

The letters EXV are not, however, just synonymous with quick goods handling, but also with safe goods handling. The optional load capacity diagram and Dynamic Load Control shows what is possible. The curved tiller shape and the sensitive impact plate protect the driver, and the EXV stops automatically when the tiller is released – even on ramps. The OPTISPEED tiller also adjusts the speed of the EXV to the distance from the operator, while the Curve Speed Control system regulates the speed around bends. This high lift pallet truck, which is as strong as it is smart, allows you to always keep your flow of goods safely under control; from transporting loads within the pre-storage area to operating the shelving system.



#### Power

- Battery capacities of up to 375 Ah, lateral battery change as well as Li-lon batteries which can used for opportunity charge ensure high availability
- Optimal utilisation of storage space: high storage compaction due to very high residual load capacity
- High reloading performance: powerful, reliable and low-maintenance electrical drive and steering motor
- The right driving programme for all situations: Select maximum turnaround or maximum efficiency: ECO, BOOST or Blue-Q
- Performance boost in production: very high lift and sink speeds
- Brings power to the floor effectively: new chassis ensures optimum traction at all times
- Double load: optional double deck transport for various applications

### Precision

- Fatigue-free operation: precise and intuitive electrical steering unit
- Precise operation even in the most confined spaces: sensitive proportional valve control and optional creep speed function
- Best views for precise operation: free view mast and centrally mounted tiller ensure clear view of the tips of the forks
- Reliable, even in narrow spaces: compact dimensions and high manoeuvrability

### Ergonomics

- Ergonomic and intuitive operation: driving, lifting and steering processes can be simultaneously controlled by left- or right-handed operators using just one hand
- Battery changing made easy: optional lateral battery change for even greater availability

 Easing of workload: easy to operate, ergonomically shaped STILL tiller head

### Compactness

- Impressive reloading of pallets: compact size allows for quick and safe operation
- Additional storage space for goods: copes with narrow aisles thanks to its compact dimensions and high manoeuvrability

# Safety

- Safety in production: OPTISPEED tiller adapts speed automatically depending on distance between the operator and the truck
- Knowing the weight: Dynamic Load Control indicates the weight of the load and the associated lift height
- Safety in mind: optional load capacity display shows the operator the current mast height and associated residual load capacity at all times
- Safe around corners: Curve Speed Control automatically adapts the speed when cornering to the steering angle

## **Environmental Responsibility**

- Low operational costs: low energy consumption and long maintenance intervals
- Blue-Q efficiency mode allows energy savings of up to 7 per cent at the press of a button with no loss of performance
- Very few noise emissions due to extremely quiet drive and lifting motor
- Over 95 percent of all materials used are recyclable
- ECO driving programme: maximum energy efficiency at the touch of a button

# EXV 14 - EXV 20 High Lift Pallet Truck Equipment Variants



		EXV 14	EXV 14i/ EXV 16 D	EXV 16	EXV 16i/ EXV 16 D	EXV 20	EXV 20i/ EXV 20 D
General	Display and operating unit with colour display for selection of driving programme	•	•	•	•	•	•
	Integrated storage facilities	•	•	•	•	•	•
	Two-tonne load capacity with initial lift when mast is not used	_	•	_	•	_	•
	Easy-grip tiller for left and right-handed operators	•	•	•		•	•
	Different driving programmes	•	•	•	•	•	•
	New Blue-Q energy-saving system	•	•	•	•	•	•
	Fork length 1400/1600 mm, non-deflecting	0	0/—	0	0/—	0	0
	Fork length 1400/1600 mm for cage pallets	0	0/—	0	0/—	_	_
	Accessory bar	0	0	0	0	0	0
	Electric preparation for data terminal	0	0	0	0	0	0
	Cold storage version	0	0	0	0	0	0
	High-performance rotary driving motor has very low maintenance costs  Fully capsulated components, protected against dust and dirt						
	Electrical steering unit: AC steering motor for exceptionally fatigue-free operation					•	
	Proportional valve technology for high-precision movements						
	Double deck application		/0		_/•		/0
	Duplex mast	0	0	0	0	0	0
Mast	HiLo mast	0	0	0	0	0	0
	Triplex mast	0	0	0	0	0	0
	Mast protective grille			•		•	•
	Protective mast screen made from polycarbonate	0	0	0	0	0	0
	Initial lift	_	•	_		_	•
	Automatic lowering of initial lift at 1,500 mm mast height	_	0/—	_	0/—	_	0/—
Wheels	Drive wheel tyres, polyurethane	•	•	•	•	•	•
	Drive wheel tyres, polyurethane, profiled	0	0	0	0	0	O
	Drive wheel tyres, solid rubber	0	0	0	0	0	0
	Drive wheel tyres, solid rubber, profiled	0	0	0	0	0	0
	Drive wheel tyres, polyurethane (75 Shore) for better traction	0	0	0	0	0	0
	Drive wheel tyres, solid rubber, natural-coloured	0	0	0	0	0	0
	Load roller tyres, polyurethane, single	0	0	0	0	0	0
	Load roller tyres, polyurethane, tandem	•	•	•	•	•	•
	Stabilising wheel, single				•	-	_
Safety	Stabilising wheel, double FleetManager: access authorisation, shock detection, reports	0	0	0	0	0	0
	Curve Speed Control: reduction when driving around corners			•			
	OPTISPEED tiller: maximum driving speed controlled by the tiller angle						
	Vertical tiller creep speed button with lift/lowering	0	0	0	0	0	0
	Access authorisation with STILL key		•	•		•	•
	PIN code access	0	0	0	0	0	0
	Load backrest	0	0	0	0	0	0
	Colour-coded load capacity diagram on the mast	0	0	0	0	0	0
	Dynamic Load Control	0	0/_	0	0/_	0	0/_
Battery system	For battery up to 250 Ah for battery replacement using crane	•	•	•	•	•	•
	For battery up to 375 Ah for battery replacement using crane	0	0	0	0	0	0
	For battery up to 375 Ah for battery replacement using roller track and changing frame	0	0	0	0	0	0
	Built-in charger for battery replacement using crane	0	0	0	0	0	0
	STILL Li-lon battery 205 Ah	0	0	0	0	_	_
	STILL Li-lon battery 410 Ah	0	0	0	0	_	_

<sup>●</sup> Standard ○ Option — Not available



STILL GmbH

Berzeliusstraße 10

D-22113 Hamburg

Tel.: +49 (0)40/73 39-20 00

Fax: +49 (0)40/73 39-20 01

info@still.de

For further information please visit:

www.still.eu

STILL is certified in the following areas: Quality management, occupational safety, environmental protection and energy management.

